

## Stud Tensioners



- Simultaneously tensions multiple bolts
- All parts feature corrosion protection
- Features a captive nut rotator
- Eliminates costly and time-consuming work
- Provides reliable, low-friction seals
- Gives accurate bolt tension
- Available in inches and metric sizes
- Custom designs available for special applications

LEADING PROVIDER OF BOLT LOADING & REMOVAL SOLUTIONS

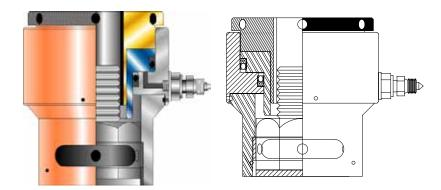
Products and Prices are subject to updates and changes. Please contact us for current quote. 2013

## **Hydraulic Stud Tensioners**

#### **FASTORQ® Stud Tensioners**

The guick, safe and accurate method of simultaneously loading multiple threaded fasteners is with FASTORQ Stud Tensioners. A bolted joint is clamped together by the permanent load applied to its optimum specification. If the bolt is loaded (tensioned) improperly, it will not do the job or it will not last on the job. Either way, the bolt fails. Accurate bolt tensioning is critical to the integrity of the joint. FASTORQ reduces the variable risk in critical bolting situations by allowing quick, safe and accurate tensioning. FASTORQ Stud Tensioners are available in several models. FASTORO offers traditional models, fixed or variable and the exclusive ZipTENSIONER featuring ZipNut® Double Zip® technology, all designed for applications such as reactors, flanges, vessel closures, heat exchangers, compressors, turbines, pipelines, clamp-type connectors, subsea and nuclear applications. ZipTENSIONER is especially suited for subsea and nuclear applications or when fast turnaround is required. FASTORQ also offers the ZipNut® Double Zip® technology as a retro-fit for existing stud tensioners. Match FASTORQ Stud Tensioners with FASTORQ Power Units for optimum performance. For the fastest turn around possible on the job, FASTORQ recommends the Model HTP-2000 power unit featuring a power return pump.

**FIXED Model** 



**VARIABLE Model** 

#### **Features:**

- Simulate bolt tension independent of coefficient of friction and notorsional loading of fastener
- Reliable, low-friction seals
- Captive nut rotator
- Two hydraulic ports
- Overstroke indicator
- AutoTENSIONER allows for 100% coverage from one side
- Available in inches and metric sizing
- Custom designs for special applications

The ZipNut® Double Zip® is protected under Patent (Numbers 4,378,187; 5,324,150; 5,427,488; 5,378,100; 5,580,200; Foreign Patents; and Patents Pending) and is utilized by FASTORQ® under an exclusive agreement with Thread Technology, Inc.



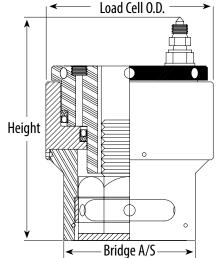
<sup>&</sup>quot;ZipNut" and "Double Zip" are Trademarks of Thread Technology, Inc.

### Stud Tensioner Fixed Model Dimensions

#### **Features:**

- Self-lubricating seals provide unlimited shelf life
- Seals are high-performance polymers, FDA approved for food industry specifications
- Operating pressure up to 22,000 psi and temperatures from -400°F to +500°F
- Low coefficient of friction 0.04
- Longer life seals provide better performance, fewer replacements
- Spring-energized seals provide permanent elasticity
- Variable models feature interchangeable components, affording greater coverage at lower cost
- Metric Sizes available

#### **FIXED Model**



FIXED MODELS										
Part Number	Stud Diameter (Inches)	Maximum Initial Load¹*(Lbs.)	Hydraulic Area (Inches²)	Height (Inches)	Bridge A/S (Inches)	Load Cell OD (Inches)				
F012	3/4	43,472	1.976	6.125	2.600	2.198				
F014	7/8	54,714	2.488	6.250	2.600	2.474				
F100	1	63,360	2.880	6.375	2.600	2.762				
F102	1-1/8	86,086	3.913	6.625	3.050	3.196				
F104	1-1/4	107,008	4.864	6.750	3.150	3.481				
F106	1-3/8	120,186	5.463	6.875	3.500	3.836				
F108	1-1/2	139,480	6.340	7.000	3.625	4.152				
F110	1-5/8	182,050	8.275	7.250	3.750	4.581				
F112	1-3/4	230,230	10.465	7.375	4.375	5.045				
F114	1-7/8	234,674	10.667	7.500	4.750	5.238				
F200	2	286,176	13.008	7.625	4.812	5.660				
F204	2-1/4	287,452	13.066	8.125	5.500	6.304				
F208	2-1/2	324,632	14.756	8.500	5.625	6.805				
F212	2-3/4	401,214	18.237	9.375	6.250	7.404				
F300	3	507,584	23.072	9.500	6.375	8.056				
F304	3-1/4	561,638	25.529	9.750	6.560	8.709				
F308	3-1/2	690,976	31.408	10.375	7.250	9.431				
F312	3-3/4	823,740	37.445	11.000	8.900	10.100				
F400	4	922,086	41.913	11.500	9.100	10.500				

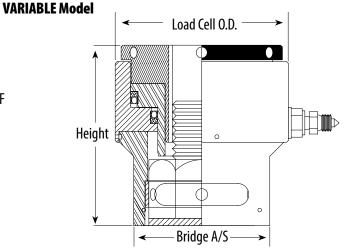
<sup>&</sup>lt;sup>1</sup> Maximum initial load is based on maximum operating pressure of 22,000 psi. Specifications may change without notice.



## Stud Tensioner Variable Model Dimensions

#### **Features:**

- Self-lubricating seals provide unlimited shelf life
- Seals are high-performance polymers, FDA approved for food industry specifications
- Operating pressure up to 22,000 psi and temperatures from -400°F to +500°F
- Low coefficient of friction 0.04
- Longer life seals provide better performance, fewer replacements
- Spring-energized seals provide permanent elasticity
- Variable models feature interchangeable components, affording greater coverage at lower cost
- Metric Sizes available

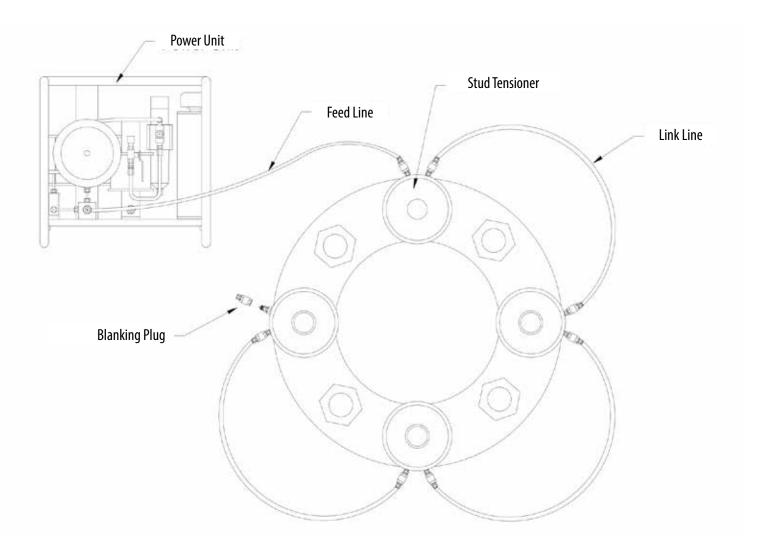


VARIABLE MODELS										
Part Number	Stud Diameter (Inches)	Maximum Initial Load¹*(Lbs.)	Hydraulic Area (Inches²)	Height (Inches)	Bridge A/S (Inches)	Load Cell OD (Inches)				
V012	3/4	42,240	1.920	4.500	2.600	3.700				
V014	7/8	42,240	1.920	4.625	2.600	3.700				
V100	1	42,240	1.920	4.750	2.600	3.700				
V102	1-1/8	77,330	3.515	4.875	3.050	4.300				
V104	1-1/4	77,330	3.515	5.032	3.150	4.300				
V106	1-3/8	145,244	6.602	5.312	3.500	4.705				
V108	1-1/2	145,244	6.602	5.437	3.625	4.705				
V110	1-5/8	145,244	6.602	5.562	3.750	4.705				
V112	1-3/4	250,338	11.379	5.687	4.375	5.905				
V114	1-7/8	250,338	11.379	5.813	4.756	5.905				
V200	2	250,338	11.379	5.938	4.812	5.905				
V204	2-1/4	259,072	11.776	6.844	5.500	6.937				
V208	2-1/2	259,072	11.776	6.969	5.625	6.937				
V212	2-3/4	475,640	21.620	7.347	6.250	8.250				
V300	3	475,640	21.620	8.032	6.375	8.250				
V304	3-1/4	603,922	27.451	8.187	6.560	9.400				
V308	3-1/2	603,922	27.451	8.312	7.250	9.400				
V312	3-3/4	772,200	35.100	8.500	8.900	10.950				
V400	4	772,200	35.100	8.687	9.100	10.950				

<sup>&</sup>lt;sup>1</sup> Maximum initial load is based on maximum operating pressure of 22,000 psi. Specifications may change without notice.



# Stud Tensioner Typical Application



### When ordering a stud tensioner system, the following accessories are required:

- One 20,000 psi hydraulic power unit
- One feed line to run from the power unit to the first tensioner
- As many link lines as required to connect all of the tensioners together LESS ONE. For example, if you order 10 tensioners, you will require 9 link lines.

